TECHNICAL DATA
DATA SHEET 6111, Preliminary

HERMETIC SCHOTTKY RECTIFIER

Applications:

- Switching Power Supply Converters
- Free-Wheeling Diodes Polarity Protection Diode

Features:

- Low Reverse Leakage Current
- Very Low Forward Voltage Drop
- Low Power Loss, High Efficiency
- High Surge Capacity
- Guard Ring for Enhanced Durability and Long-Term Reliability
- Guaranteed Reverse Avalanche Characteristics
- Outperforms 100 Volt Ultrafast Rectifiers

Part Ordering Information:

- SMD-0.5 Package
- JANTXV Equivalent Screening Option- Add suffix "S"
- JANS Equivalent Screening Option- Add suffix "SS"
- Equivalent to 30CLJQ100

MAXIMUM RATINGS

ALL RATINGS ARE @ $T_C = 25$ °C UNLESS OTHERWISE SPECIFIED.

RATING	SYMBOL	MAX.	UNITS
PEAK INVERSE VOLTAGE	PIV	100	Volts
MAXIMUM DC OUTPUT CURRENT (With Cathode Maintained @ T _C =100 °C, 50% duty cycle	lo	30 (15*)	Amps
MAXIMUM NONREPETITIVE FORWARD SURGE CURRENT PER LEG (t = 8.3ms, Sine)	I _{FSM}	100	Amps
MAXIMUM JUNCTION CAPACITANCE (V _r =5V) PER LEG	Ст	275	pF
MAXIMUM THERMAL RESISTANCE	$R_{ heta JC}$	1.75 (3.5*)	°C/W
(Junction to Mounting Surface, Cathode)			
MAXIMUM OPERATING TEMPERATURE RANGE	Тор	-65 to + 150	°C
MAXIMUM STORAGE TEMPERATURE RANGE	Tstg	-65 to + 150	°C
Weight (typ)		1.0	g

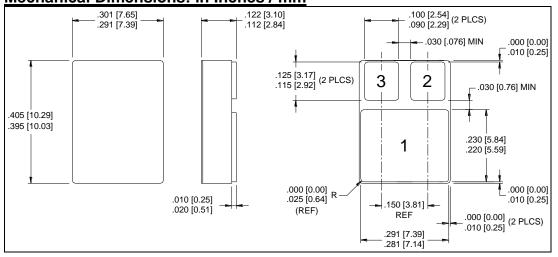
Note: * denotes single die in package (SHD120974)

TECHNICAL DATA DATASHEET 6111, Preliminary

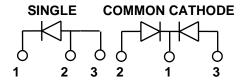
ELECTRICAL CHARACTERISTICS

CHARACTERISTIC	SYMBOL	MAX.	UNITS
MAXIMUM FORWARD VOLTAGE DROP, Pulsed, Per Leg $T_{J}=25~^{\circ}C,~~I_{F}=5A$ $I_{F}=15A$ $I_{F}=30A$ $T_{J}=125~^{\circ}C,~~I_{F}=5A$ $I_{F}=15A$ $I_{F}=30A$ $T_{J}=-55~^{\circ}C,~~I_{F}=5A$ $I_{F}=30A$ $I_{F}=30A$	V _F	0.77 1.03 1.27 0.60 0.77 0.95 0.86 1.18 1.43	Volts
MAXIMUM REVERSE CURRENT (Ir @ 100V PIV), Per Leg $T_{J} = 25~^{\circ}\text{C}$ $T_{J} = 100~^{\circ}\text{C}$ $T_{J} = 125~^{\circ}\text{C}$	lr	0.01 1.19 5	mA

Mechanical Dimensions: in Inches / mm



LCC-5



PINOUT TABLE

TYPE	PIN 1	PIN 2	PIN 3
SINGLE RECTIFIER	CATHODE	ANODE	ANODE
DUAL RECTIFIER, COMMON CATHODE (P)	COMMON CATHODE	ANODE 1	ANODE 2

TECHNICAL DATA
DATASHEET 6111, Preliminary

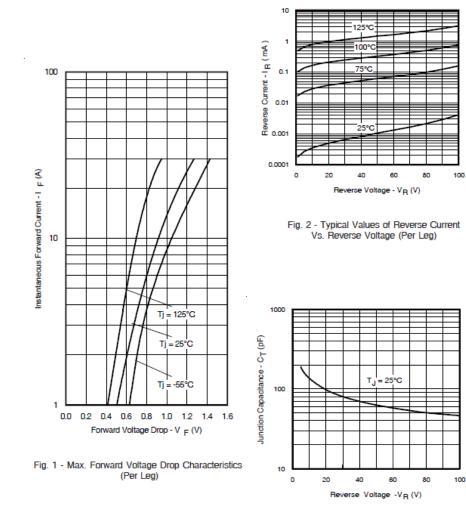



Fig. 3 - Typical Junction Capacitance Vs. Reverse Voltage (Per Leg)

PART ORDERING INFORMATION:





TECHNICAL DATA DATA SHEET 6111, Preliminary

DISCLAIMER:

- 1- The information given herein, including the specifications and dimensions, is subject to change without prior notice to improve product characteristics. Before ordering, purchasers are advised to contact the Sensitron Semiconductor sales department for the latest version of the datasheet(s).
- 2- In cases where extremely high reliability is required (such as use in nuclear power control, aerospace and aviation, traffic equipment, medical equipment, and safety equipment), safety should be ensured by using semiconductor devices that feature assured safety or by means of users' fail-safe precautions or other arrangement.
- 3- In no event shall Sensitron Semiconductor be liable for any damages that may result from an accident or any other cause during operation of the user's units according to the datasheet(s). Sensitron Semiconductor assumes no responsibility for any intellectual property claims or any other problems that may result from applications of information, products or circuits described in the datasheets.

 4- In no event shall Sensitron Semiconductor be liable for any failure in a semiconductor device or any secondary damage resulting

from use at a value exceeding the absolute maximum rating.

- 5- No license is granted by the datasheet(s) under any patents or other rights of any third party or Sensitron Semiconductor.
- 6- The datasheet(s) may not be reproduced or duplicated, in any form, in whole or part, without the expressed written permission of Sensitron Semiconductor.
- 7- The products (technologies) described in the datasheet(s) are not to be provided to any party whose purpose in their application will hinder maintenance of international peace and safety nor are they to be applied to that purpose by their direct purchasers or any third party. When exporting these products (technologies), the necessary procedures are to be taken in accordance with related laws and regulations.