<u>SENSITRON</u> SEMICONDUCTOR

TECHNICAL DATA DATA SHEET 660, REV. B

HERMETIC POWER SCHOTTKY RECTIFIER 175°C Maximum Operation Temperature

DESCRIPTION: 45 VOLT, 30/45 AMP, POWER SCHOTTKY RECTIFIER IN A HERMETIC TO-258 PACKAGE.

MAXIMUM RATINGSALL RATINGS ARE @ $T_c = 25 \degree C$	GS ALL RATINGS ARE $@ T_c = 25 \degree C$ UNLESS OTHERWISE SPECIFIED.		
RATING	SYMBOL	MAX.	UNITS
PEAK INVERSE VOLTAGE	PIV	45	Volts
MAXIMUM DC OUTPUT CURRENT (With Cathode Maintained @ T_c =100 ° ((SINGLE AND DOUBLER)	C) I _O	30	Amps
MAXIMUM DC OUTPUT CURRENT (With Cathode Maintained @ $T_c=100$ ° (COMMON CATHODE AND COMMON ANODE)	C) I _O	45	Amps
MAXIMUM NONREPETITIVE FORWARD SURGE CURRENT (t=8.3ms, Half Sine Wave)	I _{FSM}	200	Amps
MAXIMUM JUNCTION CAPACITANCE (V_r =5V) (per leg)	C _T	1600	pF
MAXIMUM THERMAL RESISTANCE (Junction to Mounting Surface, Cathod (per leg)	e) R _{eJC}	1.5	°C/W
MAXIMUM OPERATING AND STORAGE TEMPERATURE RANGE	Top/Tstg	-65 to + 175	°C

ELECTRICAL CHARACTERISTICS

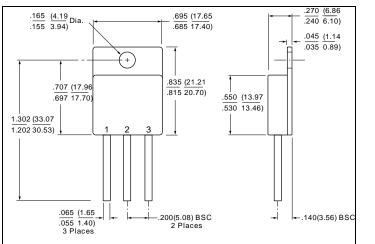
CHARACTERISTIC	SYMBOL	MAX.	UNITS
MAXIMUM FORWARD VOLTAGE DROP, Pulsed (per leg)			
I _f = 20 Amps, T _J = 25 °C	V _f	0.72	Volts
I _f = 30 Amps, T _J = 25 °C		0.81	
I _f = 20 Amps, Τ _J = 125 °C		0.64	
I _f = 30 Amps, Τ _J = 125 °C		0.74	
MAXIMUM REVERSE CURRENT (I _r @ 45V PIV) (per leg)			
T _J = 25 °C	l _r	0.8	mA
T _J = 125 °C		30	

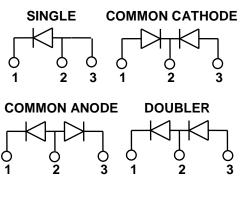
©2000 Sensitron Semiconductor • 221 West Industry Court • Deer Park, NY 11729-4681 PHONE (631) 586-7600 • FAX (631) 242-9798 • www.sensitron.com • sales@sensitron.com

SENSITRON

DATA SHEET 660, REV. B

MECHANICAL DIMENSIONS: In Inches / mm



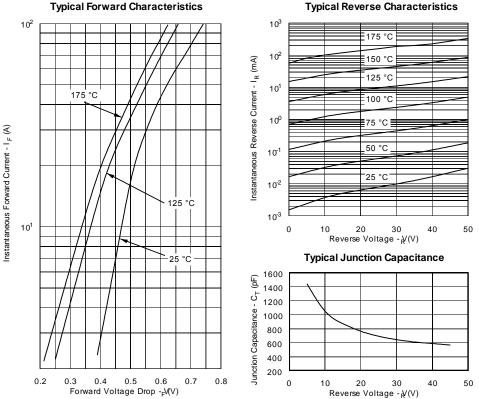


TO-258

PINOUT TABLE

TYPE	PIN 1	PIN 2	PIN 3
SINGLE RECTIFIER	CATHODE	ANODE	ANODE
DUAL RECTIFIER, COMMON CATHODE (P)	ANODE 1	COMMON CATHODE	ANODE 2
DUAL RECTIFIER, COMMON ANODE (N)	CATHODE 1	COMMON ANODE	CATHODE 2
DOUBLER (D)	CATHODE	ANODE/CATHODE	ANODE

Note: Curves shown are for un-packaged die.



	•••••••
	SHD124422P
	SHD124422N
SENSITRON	SHD124422D
DATA SHEET 660, REV. B	

SHD124422

DISCLAIMER:

1- The information given herein, including the specifications and dimensions, is subject to change without prior notice to improve product characteristics. Before ordering, purchasers are advised to contact the Sensitron Semiconductor sales department for the latest version of the datasheet(s).

2- In cases where extremely high reliability is required (such as use in nuclear power control, aerospace and aviation, traffic equipment, medical equipment, and safety equipment), safety should be ensured by using semiconductor devices that feature assured safety or by means of users' fail-safe precautions or other arrangement.

3- In no event shall Sensitron Semiconductor be liable for any damages that may result from an accident or any other cause during operation of the user's units according to the datasheet(s). Sensitron Semiconductor assumes no responsibility for any intellectual property claims or any other problems that may result from applications of information, products or circuits described in the datasheets.

4- In no event shall Sensitron Semiconductor be liable for any failure in a semiconductor device or any secondary damage resulting from use at a value exceeding the absolute maximum rating.

5- No license is granted by the datasheet(s) under any patents or other rights of any third party or Sensitron Semiconductor.

6- The datasheet(s) may not be reproduced or duplicated, in any form, in whole or part, without the expressed written permission of Sensitron Semiconductor.

7- The products (technologies) described in the datasheet(s) are not to be provided to any party whose purpose in their application will hinder maintenance of international peace and safety nor are they to be applied to that purpose by their direct purchasers or any third party. When exporting these products (technologies), the necessary procedures are to be taken in accordance with related laws and regulations.