HERMETIC POWER SCHOTTKY RECTIFIER

Applications:

• Switching Power Supply • Converters • Free-Wheeling Diodes • Polarity Protection Diode

Features:

- Low Reverse Leakage Current
- Very Low Forward Voltage Drop
- Low Power Loss, High Efficiency
- High Surge Capacity
- Guard Ring for Enhanced Durability and Long-Term Reliability
- Guaranteed Reverse Avalanche Characteristics
- Outperforms 100 Volt Ultrafast Rectifiers

Part Ordering Information:

- Ceramic Seal Option For ceramic seals, use part number prefix SHDC
- JANTXV Equivalent Screening Option- Add suffix "S"
- JANS Equivalent Screening Option- Add suffix "SS"
- SHD125484P Catalog Equivalent to 35CGQ100

MAXIMUM RATINGS

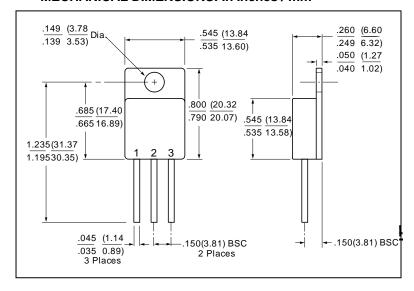
ALL RATINGS ARE @ $T_C = 25$ °C UNLESS OTHERWISE SPECIFIED.

RATING	SYMBOL	MAX.	UNITS
PEAK INVERSE VOLTAGE	PIV	100	Volts
MAXIMUM DC OUTPUT CURRENT (With Cathode Maintained @ Tc=100 °C, 50% duty cycle) (SINGLE) Total Current Limited by Die.	lo	30	Amps
MAXIMUM DC OUTPUT CURRENT (With Cathode Maintained @ Tc=100 °C, 50% duty cycle) (COMMON CATHODE). Current Limited by Device.	lo	35	Amps
MAXIMUM NONREPETITIVE FORWARD SURGE CURRENT	I _{FSM}	150	Amps
(t = 8.3ms, Sine) (per leg)			
MAXIMUM JUNCTION CAPACITANCE (V _r =5V) (per leg)	Ст	1000	pF
MAXIMUM THERMAL RESISTANCE (Junction to Mounting Surface, Cathode) (per leg)	R _в ус	1.25	°C/W
MAXIMUM OPERATING TEMPERATURE RANGE	Тор	-65 to + 150	°C
MAXIMUM STORAGE TEMPERATURE RANGE	Tstg	-65 to + 150	°C
Weight (typ)		9.3	g

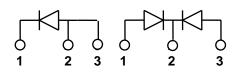
ELECTRICAL CHARACTERISTICS

CHARACTERISTIC	SYMBOL	MAX.	UNITS
MAXIMUM FORWARD VOLTAGE DROP, Pulsed (per leg) $T_{J}=25~^{\circ}C, I_{F}=15A \\ I_{F}=30A \\ I_{F}=35A \\ T_{J}=125~^{\circ}C, I_{F}=15A \\ I_{F}=30A \\ I_{F}=35A \\ T_{J}=-55~^{\circ}C, I_{F}=15A \\ I_{F}=30A \\ I_{F}=30A \\ I_{F}=35A \\ I_{F}=35A$	VF	0.82 1.01 1.11 0.71 0.92 0.99 0.90 1.05 1.08	Volts
MAXIMUM REVERSE CURRENT (Ir @ 100V PIV) (per leg) $T_{J} = 25~^{\circ}\text{C}$ $T_{J} = 125~^{\circ}\text{C}$	l _r	0.07 40	mA

MECHANICAL DIMENSIONS: In Inches / mm



SINGLE COMMON CATHODE



TO-254

PINOUT TABLE

TYPE	PIN 1	PIN 2	PIN 3
SINGLE RECTIFIER	CATHODE	ANODE	ANODE
DUAL RECTIFIER, COMMON CATHODE (P)	ANODE 1	COMMON CATHODE	ANODE 2

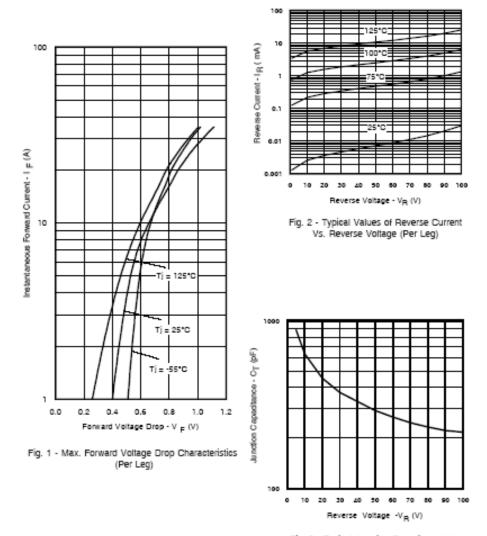



Fig. 3 - Typical Junction Capacitance Vs. Reverse Voltage (Per Leg)

PART ORDERING INFORMATION:





DISCLAIMER:

- 1- The information given herein, including the specifications and dimensions, is subject to change without prior notice to improve product characteristics. Before ordering, purchasers are advised to contact the Sensitron Semiconductor sales department for the latest version of the datasheet(s).
- 2- In cases where extremely high reliability is required (such as use in nuclear power control, aerospace and aviation, traffic equipment, medical equipment, and safety equipment), safety should be ensured by using semiconductor devices that feature assured safety or by means of users' fail-safe precautions or other arrangement.
- 3- In no event shall Sensitron Semiconductor be liable for any damages that may result from an accident or any other cause during operation of the user's units according to the datasheet(s). Sensitron Semiconductor assumes no responsibility for any intellectual property claims or any other problems that may result from applications of information, products or circuits described in the datasheets.
- 4- In no event shall Sensitron Semiconductor be liable for any failure in a semiconductor device or any secondary damage resulting from use at a value exceeding the absolute maximum rating.
- 5- No license is granted by the datasheet(s) under any patents or other rights of any third party or Sensitron Semiconductor.
- 6- The datasheet(s) may not be reproduced or duplicated, in any form, in whole or part, without the expressed written permission of Sensitron Semiconductor.
- 7- The products (technologies) described in the datasheet(s) are not to be provided to any party whose purpose in their application will hinder maintenance of international peace and safety nor are they to be applied to that purpose by their direct purchasers or any third party. When exporting these products (technologies), the necessary procedures are to be taken in accordance with related laws and regulations.