

TECHNICAL DATA DATASHEET 4728, REV. C.1

HERMETIC POWER SCHOTTKY RECTIFIER

Applications:

• Switching Power Supply • Converters • Free-Wheeling Diodes • Polarity Protection Diode

Features:

- Low Reverse Leakage Current
- Very Low Forward Voltage Drop
- Low Power Loss, High Efficiency
- High Surge Capacity
- Guard Ring for Enhanced Durability and Long-Term Reliability
- Guaranteed Reverse Avalanche Characteristics
- Out Performs 150 Volt Ultrafast Rectifiers

Part Ordering Information:

- Ceramic Seal Option For ceramic seals, use part number prefix SHDC
- JANTXV Equivalent Screening Option- Add suffix "S"
- JANS Equivalent Screening Option- Add suffix "SS"
- SHD125445P Catalog Equivalent to 35CGQ150

MAXIMUM RATINGS

ALL RATINGS ARE @ $T_C = 25$ °C UNLESS OTHERWISE SPECIFIED.

RATING		MAX.	UNITS
PEAK INVERSE VOLTAGE	PIV	150	Volts
MAXIMUM DC OUTPUT CURRENT (@ T _C =100 ^O C) (Single, Doubler)	Io	30	Amps
MAXIMUM DC OUTPUT CURRENT (@ T _C =100 ^O C) (Common Cathode, Common Anode)	Io	35	Amps
MAXIMUM NONREPETITIVE FORWARD SURGE CURRENT (t=8.3ms, Sine)	I _{FSM}	400	Amps
MAXIMUM JUNCTION CAPACITANCE (V _r =5V)	C _T	1000	pF
MAXIMUM THERMAL RESISTANCE (Per leg)	$R_{ heta JC}$	1.25	°C/W
MAXIMUM OPERATING TEMPERATURE RANGE		-55 to + 150	°C
MAXIMUM STORAGE TEMPERATURE RANGE	Top/Tstg	-55 to + 150	°C

SENSITRON

TECHNICAL DATA DATASHEET 4728, REV. C.1

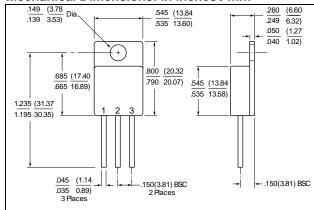
ELECTRICAL CHARACTERISTICS

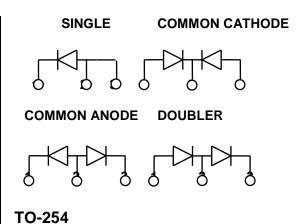
CHARACTERISTIC		SYMBOL	MAX.	UNITS
MAXIMUM FORWARD VOLTAGE DROP, Pulsed (I _f = 17.5 Amps)				
	T _J = 25 °C	V_{F}	0.93	Volts
	T _J = 125 °C		0.80	
	T _J = - 55 °C		1.05	
MAXIMUM FORWARD VOLTAGE DROP, Pulsed (I _f = 35 Amps)				
	T _J = 25 °C	V_{F}	1.05	Volts
	T _J = 125 °C		0.98	
	T _J = - 55 °C		1.15	
MAXIMUM REVERSE CURRENT (I _r @ 150 V PIV)				
	T _J = 25 °C	l _r	0.1	mA
	T _J = 125 °C		15	

SENSITRON

TECHNICAL DATA DATASHEET 4728, REV. C.1

Mechanical Dimensions: In inches / mm





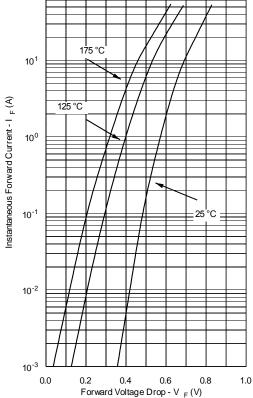
PINOUT TABLE

TYPE	PIN 1	PIN 2	PIN 3
SINGLE RECTIFIER	CATHODE	ANODE	ANODE
DUAL RECTIFIER, COMMON CATHODE (P)	ANODE 1	COMMON CATHODE	ANODE 2
DUAL RECTIFIER, COMMON ANODE (N)	CATHODE 1	COMMON ANODE	CATHODE 2
DUAL RECTIFIER, DOUBLER (D)	ANODE	CATHODE/ ANODE	CATHODE

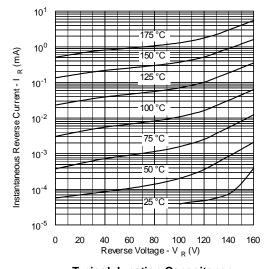
Curves shown are for bare die only.



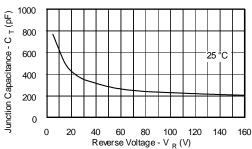
Typical Forward Characteristics



Typical Reverse Characteristics



Typical Junction Capacitance



SHD125445 SHD125445D SHD125445N SHD125445P

SENSITRON

TECHNICAL DATA DATASHEET 4728, REV. C.1

DISCLAIMER:

- 1- The information given herein, including the specifications and dimensions, is subject to change without prior notice to improve product characteristics. Before ordering, purchasers are advised to contact the Sensitron Semiconductor sales department for the latest version of the datasheet(s)
- 2- In cases where extremely high reliability is required (such as use in nuclear power control, aerospace and aviation, traffic equipment, medical equipment, and safety equipment), safety should be ensured by using semiconductor devices that feature assured safety or by means of users' fail-safe precautions or other arrangement.
- 3- In no event shall Sensitron Semiconductor be liable for any damages that may result from an accident or any other cause during operation of the user's units according to the datasheet(s). Sensitron Semiconductor assumes no responsibility for any intellectual property claims or any other problems that may result from applications of information, products or circuits described in the datasheets.
- 4- In no event shall Sensitron Semiconductor be liable for any failure in a semiconductor device or any secondary damage resulting from use at a value exceeding the absolute maximum rating.
- 5- No license is granted by the datasheet(s) under any patents or other rights of any third party or Sensitron Semiconductor.
- 6- The datasheet(s) may not be reproduced or duplicated, in any form, in whole or part, without the expressed written permission of Sensitron Semiconductor.
- 7- The products (technologies) described in the datasheet(s) are not to be provided to any party whose purpose in their application will hinder maintenance of international peace and safety nor are they to be applied to that purpose by their direct purchasers or any third party. When exporting these products (technologies), the necessary procedures are to be taken in accordance with related laws and regulations.